

| ISSN: 2582-7219 | www.ijmrset.com | Impact Factor: 4.988 | Monthly Peer Reviewed & Referred Journal

| Volume 3, Issue 5, May 2020 |

A Review of the Water Desalination Technologies Utilizing Renewable Energy Sources

L.N.JATOLIA

Assistant Professor, Dept. of Chemistry, S.G.G.Govt. College, Banswara, Rajasthan, India

ABSTRACT: Water is one of the earth's most abundant resources, covering about three-quarters of the planet's surface. Yet, there is an acute shortage of potable water in many countries, especially in Africa and the Middle East region. The reason for this apparent contradiction is, of course, that ~97.5% of the earth's water is salt water in the oceans and only 2.5% is fresh water in ground water, lakes and rivers and this supplies most human and animal needs. Tackling the water scarcity problem must involve better and more economic ways of desalinating seawater. This article presents a comprehensive review of water desalination systems, whether operated by conventional energy or renewable energy, to convert saline water into fresh water. These systems comprise the thermal phase change and membrane processes, in addition to some alternative processes. Thermal processes include the multistage flash, multiple effects boiling and vapour compression, cogeneration and solar distillation, while the membrane processes include reverse osmosis, electrodialysis and membrane distillation. It also covers the integration into desalination systems of potential renewable energy resources, including solar energy, wind and geothermal energy. Such systems are increasingly attractive in the Middle East and Africa, areas suffering from shortages of fresh water but where solar energy is plentiful and where operational and maintenance costs are low. The advantages and disadvantages, including the economic and environmental aspects, of these desalination systems are presented.

KEYWORDS: water, desalination, technology, renewable, methods, conventional, energy

I.INTRODUCTION

Desalination is a process that takes away mineral components from saline water. More generally, desalination refers to the removal of salts and minerals from a target substance, [1] as in soil desalination, which is an issue for agriculture. Saltwater (especially sea water) is desalinated to produce water suitable for human consumption or irrigation. The by-product of the desalination process is brine. [2] Desalination is used on many seagoing ships and submarines. Most of the modern interest in desalination is focused on cost-effective provision of fresh water for human use. Along with recycled wastewater, it is one of the few rainfall-independent water resources. [3]

Due to its energy consumption, desalinating sea water is generally more costly than fresh water from surface water or groundwater, water recycling and water conservation. However, these alternatives are not always available and depletion of reserves is a critical problem worldwide. Desalination processes are using either thermal methods (in the case of distillation) or membrane-based methods (e.g. in the case of reverse osmosis) energy types. [6][7]:24

An estimate in 2018 found that "18,426 desalination plants are in operation in over 150 countries. They produce 87 million cubic meters of clean water each day and supply over 300 million people." The energy intensity has improved: It is now about 3 kWh/m³ (in 2018), down by a factor of 10 from 20-30 kWh/m³ in 1970. Nevertheless, desalination represented about 25% of the energy consumed by the water sector in 2016. Nevertheless,

There are now about 21,000 desalination plants in operation around the globe. The biggest ones are in the United Arab Emirates, Saudi Arabia, and Israel. The world's largest desalination plant is located in Saudi Arabia (Ras Al-Khair Power and Desalination Plant) with a capacity of 1,401,000 cubic meters per day. [8]

Desalination is currently expensive compared to most alternative sources of water, and only a very small fraction of total human use is satisfied by desalination. ^[9] It is usually only economically practical for high-valued uses (such as household and industrial uses) in arid areas. However, there is growth in desalination for agricultural use and highly populated areas such as Singapore^[10] or California. ^{[11][12]} The most extensive use is in the Persian Gulf. ^[13]

While noting costs are falling, and generally positive about the technology for affluent areas in proximity to oceans, a 2005 study argued, "Desalinated water may be a solution for some water-stress regions, but not for places that are poor, deep in the interior of a continent, or at high elevation. Unfortunately, that includes some of the places with the biggest water problems.", and, "Indeed, one needs to lift the water by 2000 m, or transport it over more than 1600 km to get transport costs equal to the desalination costs." [14]



| ISSN: 2582-7219 | www.ijmrset.com | Impact Factor: 4.988 | Monthly Peer Reviewed & Referred Journal

| Volume 3, Issue 5, May 2020 |

Thus, it may be more economical to transport fresh water from somewhere else than to desalinate it. In places far from the sea, like New Delhi, or in high places, like Mexico City, transport costs could match desalination costs. Desalinated water is also expensive in places that are both somewhat far from the sea and somewhat high, such as Riyadh and Harare. By contrast in other locations transport costs are much less, such as Beijing, Bangkok, Zaragoza, Phoenix, and, of course, coastal cities like Tripoli."^[15] After desalination at Jubail, Saudi Arabia, water is pumped 320 km inland to Riyadh.^[16] For coastal cities, desalination is increasingly viewed as a competitive choice.

In 2015, Israel was using desalination to replenish the Sea of Galilee's water supply. [17]

Not everyone is convinced that desalination is or will be economically viable or environmentally sustainable for the foreseeable future. Debbie Cook wrote in 2011 that desalination plants can be energy intensive and costly. Therefore, water-stressed regions might do better to focus on conservation or other water supply solutions than invest in desalination plants.^[18]

Technologies

Desalination is an artificial process by which saline water (generally sea water) is converted to fresh water. The most common desalination processes are distillation and reverse osmosis. [19]

There are several methods. Each has advantages and disadvantages but all are useful. The methods can be divided into membrane-based (e.g., reverse osmosis) and thermal-based (e.g., multistage flash distillation) methods. ^[2] The traditional process of desalination is distillation (i.e., boiling and re-condensation of seawater to leave salt and impurities behind). ^[20]

There are currently two technologies with a large majority of the world's desalination capacity: multi-stage flash distillation and reverse osmosis.

Distillation

Solar distillation

Solar distillation mimics the natural water cycle, in which the sun heats sea water enough for evaporation to occur. After evaporation, the water vapor is condensed onto a cool surface. There are two types of solar desalination. The first type uses photovoltaic cells to convert solar energy to electrical energy to power desalination. The second type converts solar energy to heat, and is known as solar thermal powered desalination.

Natural evaporation

Water can evaporate through several other physical effects besides solar irradiation. These effects have been included in a multidisciplinary desalination methodology in the IBTS Greenhouse. The IBTS is an industrial desalination (power)plant on one side and a greenhouse operating with the natural water cycle (scaled down 1:10) on the other side. The various processes of evaporation and condensation are hosted in low-tech utilities, partly underground and the architectural shape of the building itself. This integrated biotectural system is most suitable for large scale desert greening as it has a km² footprint for the water distillation and the same for landscape transformation in desert greening, respectively the regeneration of natural fresh water cycles

II.DISCUSSION

Vacuum distillation

In vacuum distillation atmospheric pressure is reduced, thus lowering the temperature required to evaporate the water. Liquids boil when the vapor pressure equals the ambient pressure and vapor pressure increases with temperature. Effectively, liquids boil at a lower temperature, when the ambient atmospheric pressure is less than usual atmospheric pressure. Thus, because of the reduced pressure, low-temperature "waste" heat from electrical power generation or industrial processes can be employed.

Multi-stage flash distillation

Water is evaporated and separated from sea water through multi-stage flash distillation, which is a series of flash evaporations. ^[21] Each subsequent flash process utilizes energy released from the condensation of the water vapor from the previous step. ^[21]

Multiple-effect distillation

Multiple-effect distillation (MED) works through a series of steps called "effects". [21] Incoming water is sprayed onto pipes which are then heated to generate steam. The steam is then used to heat the next batch of incoming sea water. [21] To



| ISSN: 2582-7219 | www.ijmrset.com | Impact Factor: 4.988 | Monthly Peer Reviewed & Referred Journal

| Volume 3, Issue 5, May 2020 |

increase efficiency, the steam used to heat the sea water can be taken from nearby power plants. [21] Although this method is the most thermodynamically efficient among methods powered by heat, [22] a few limitations exist such as a max temperature and max number of effects. [23]

Vapor-compression distillation

Vapor-compression evaporation involves using either a mechanical compressor or a jet stream to compress the vapor present above the liquid. The compressed vapor is then used to provide the heat needed for the evaporation of the rest of the sea water. Since this system only requires power, it is more cost effective if kept at a small scale.

Wave-powered desalination

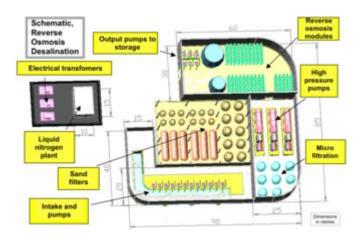
Wave powered desalination systems generally convert mechanical wave motion directly to hydraulic power for reverse osmosis. [24] Such systems aim to maximize efficiency and reduce costs by avoiding conversion to electricity, minimizing excess pressurization above the osmotic pressure, and innovating on hydraulic and wave power components. [25] One such example is CETO, a wave power technology that desalinates seawater using submerged buoys. [26] Wave-powered desalination plants began operating on Garden Island in Western Australia in 2013 [27] and in Perth in 2015. [28]

Membrane distillation

Membrane distillation uses a temperature difference across a membrane to evaporate vapor from a brine solution and condense pure water on the colder side. [29] The design of the membrane can have a significant effect on efficiency and durability. A study found that a membrane created via co-axial electrospinning of PVDF-HFP and silica aerogel was able to filter 99.99% of salt after continuous 30 day usage. [30]

Osmosis

Reverse osmosis



Schematic representation of a typical desalination plant using reverse osmosis. Hybrid desalination plants using liquid nitrogen freeze thaw in conjunction with reverse osmosis have been found to improve efficiency. [31]

The leading process for desalination in terms of installed capacity and yearly growth is reverse osmosis (RO). [32] The RO membrane processes use semipermeable membranes and applied pressure (on the membrane feed side) to preferentially induce water permeation through the membrane while rejecting salts. Reverse osmosis plant membrane systems typically use less energy than thermal desalination processes. [22] Energy cost in desalination processes varies considerably depending on water salinity, plant size and process type. At present the cost of seawater desalination, for example, is higher than traditional water sources, but it is expected that costs will continue to decrease with technology improvements that include, but are not limited to, improved efficiency, [33] reduction in plant footprint, improvements to plant operation and optimization, more effective feed pretreatment, and lower cost energy sources. [34]

Reverse osmosis uses a thin-film composite membrane, which comprises an ultra-thin, aromatic polyamide thin-film. This polyamide film gives the membrane its transport properties, whereas the remainder of the thin-film composite membrane provides mechanical support. The polyamide film is a dense, void-free polymer with a high surface area, allowing for its high water permeability. A recent study has found that the water permeability is primarily governed by the internal nanoscale mass distribution of the polyamide active layer.



| ISSN: 2582-7219 | www.ijmrset.com | Impact Factor: 4.988 | Monthly Peer Reviewed & Referred Journal

| Volume 3, Issue 5, May 2020 |

The reverse osmosis process requires maintenance. Various factors interfere with efficiency: ionic contamination (calcium, magnesium etc.); dissolved organic carbon (DOC); bacteria; viruses; colloids and insoluble particulates; biofouling and scaling. In extreme cases, the RO membranes are destroyed. To mitigate damage, various pretreatment stages are introduced. Anti-scaling inhibitors include acids and other agents such as the organic polymers polyacrylamide and polymaleic acid, phosphonates and polyphosphates. Inhibitors for fouling are biocides (as oxidants against bacteria and viruses), such as chlorine, ozone, sodium or calcium hypochlorite. At regular intervals, depending on the membrane contamination; fluctuating seawater conditions; or when prompted by monitoring processes, the membranes need to be cleaned, known as emergency or shock-flushing. Flushing is done with inhibitors in a fresh water solution and the system must go offline. This procedure is environmentally risky, since contaminated water is diverted into the ocean without treatment. Sensitive marine habitats can be irreversibly damaged. [37][38]

Off-grid solar-powered desalination units use solar energy to fill a buffer tank on a hill with seawater. [39] The reverse osmosis process receives its pressurized seawater feed in non-sunlight hours by gravity, resulting in sustainable drinking water production without the need for fossil fuels, an electricity grid or batteries. [40][41][42] Nano-tubes are also used for the same function (i.e., Reverse Osmosis).

Forward osmosis

Forward osmosis uses a semi-permeable membrane to effect separation of water from dissolved solutes. The driving force for this separation is an osmotic pressure gradient, such as a "draw" solution of high concentration. [2]

Freeze-thaw

Freeze-thaw desalination (or freezing desalination) uses freezing to remove fresh water from salt water. Salt water is sprayed during freezing conditions into a pad where an ice-pile builds up. When seasonal conditions warm, naturally desalinated melt water is recovered. This technique relies on extended periods of natural sub-freezing conditions. [43]

A different freeze—thaw method, not weather dependent and invented by Alexander Zarchin, freezes seawater in a vacuum. Under vacuum conditions the ice, desalinated, is melted and diverted for collection and the salt is collected.

Electrodialysis

Electrodialysis utilizes electric potential to move the salts through pairs of charged membranes, which trap salt in alternating channels. [44] Several variances of electrodialysis exist such as conventional electrodialysis, electrodialysis reversal. [2]

Electrodialysis can simultaneously remove salt and carbonic acid from seawater. [45] Preliminary estimates suggest that the cost of such carbon removal can be paid for in large part if not entirely from the sale of the desalinated water produced as a byproduct. [46]

Microbial desalination

Microbial desalination cells are biological electrochemical systems that implements the use of electro-active bacteria to power desalination of water in situ, resourcing the natural anode and cathode gradient of the electro-active bacteria and thus creating an internal supercapacitor. [4]

Design aspects

Energy consumption

The energy consumption of the desalination process depends on the salinity of the water. Brackish water desalination requires less energy than seawater desalination. [47]

The energy intensity of seawater desalination has improved: It is now about 3 kWh/m^3 (in 2018), down by a factor of 10 from 20-30 kWh/m³ in 1970. This is similar to the energy consumption of other fresh water supplies transported over large distances, but much higher than local fresh water supplies that use 0.2 kWh/m^3 or less.

A minimum energy consumption for seawater desalination of around 1 kWh/m 3 has been determined, excluding prefiltering and intake/outfall pumping. Under 2 kWh/m 3 [52] has been achieved with reverse osmosis membrane technology, leaving limited scope for further energy reductions as the reverse osmosis energy consumption in the 1970s was 16 kWh/m 3 .

Supplying all US domestic water by desalination would increase domestic energy consumption by around 10%, about the amount of energy used by domestic refrigerators.^[53] Domestic consumption is a relatively small fraction of the total water usage.^[54]



Electrical equivalent of thermal energy

Total equivalent electrical energy

| ISSN: 2582-7219 | www.ijmrset.com | Impact Factor: 4.988 | Monthly Peer Reviewed & Referred Journal

5-8.5

6.5 - 11

none

7 - 12

none

3-5.5

| Volume 3, Issue 5, May 2020 |

Energy consumption of seawater desalination methods (kWh/m³)[55] Multi-stage Multi-Effect Mechanical Vapor Reverse Desalination Method Distillation Compression Flash Osmosis "MSF" "MED" "MVC" "RO" 1.5 - 2.54–6 7–12 3-5.5Electrical energy 60-110 50-110 Thermal energy none none

Note: "Electrical equivalent" refers to the amount of electrical energy that could be generated using a given quantity of thermal energy and appropriate turbine generator. These calculations do not include the energy required to construct or refurbish items consumed in the process.


9.5 - 19.5

13.5-25.5

Given the energy intensive nature of desalination, with associated economic and environmental costs, desalination is generally considered a last resort after water conservation. But this is changing as prices continue to fall.

Cogeneration

Cogeneration is generating excess heat and electricity generation from a single process. Cogeneration can provide usable heat for desalination in an integrated, or "dual-purpose", facility where a power plant provides the energy for desalination. Alternatively, the facility's energy production may be dedicated to the production of potable water (a standalone facility), or excess energy may be produced and incorporated into the energy grid. Cogeneration takes various forms, and theoretically any form of energy production could be used. However, the majority of current and planned cogeneration desalination plants use either fossil fuels or nuclear power as their source of energy. Most plants are located in the Middle East or North Africa, which use their petroleum resources to offset limited water resources. The advantage of dual-purpose facilities is they can be more efficient in energy consumption, thus making desalination more viable. [56][57]



The Shevchenko BN-350, a former nuclear-heated desalination unit in Kazakhstan

The current trend in dual-purpose facilities is hybrid configurations, in which the permeate from reverse osmosis desalination is mixed with distillate from thermal desalination. Basically, two or more desalination processes are combined along with power production. Such facilities have been implemented in Saudi Arabia at Jeddah and Yanbu. [58]

A typical supercarrier in the US military is capable of using nuclear power to desalinate 1,500,000 L (330,000 imp gal; 400,000 US gal) of water per day. [59]

Alternatives to desalination

Increased water conservation and efficiency remain the most cost-effective approaches in areas with a large potential to improve the efficiency of water use practices. [60] Wastewater reclamation provides multiple benefits over desalination of saline water, [61] although it typically uses desalination membranes. [62] Urban runoff and storm water capture also provide benefits in treating, restoring and recharging groundwater. [63]

A proposed alternative to desalination in the American Southwest is the commercial importation of bulk water from water-rich areas either by oil tankers converted to water carriers, or pipelines. The idea is politically unpopular in



| ISSN: 2582-7219 | www.ijmrset.com | Impact Factor: 4.988 | Monthly Peer Reviewed & Referred Journal

| Volume 3, Issue 5, May 2020 |

Canada, where governments imposed trade barriers to bulk water exports as a result of a North American Free Trade Agreement (NAFTA) claim. [64]

The California Department of Water Resources and the California State Water Resources Control Board submitted a report to the state legislature recommending that urban water suppliers achieve an indoor water use efficiency standard of 55 US gallons (210 litres) per capita per day by 2015, declining to 47 US gallons (180 litres) per day by 2025, and 42 US gallons (160 litres) by 2030 and beyond. [65][66][67]

Costs

Factors that determine the costs for desalination include capacity and type of facility, location, feed water, labor, energy, financing and concentrate disposal. Costs of desalinating sea water (infrastructure, energy, and maintenance) are generally higher than fresh water from rivers or groundwater, water recycling, and water conservation, but alternatives are not always available. Desalination costs in 2013 ranged from US\$0.45 to US\$1.00/m³. More than half of the cost comes directly from energy cost, and since energy prices are very volatile, actual costs can vary substantially. [68]

The cost of untreated fresh water in the developing world can reach US\$5/cubic metre. [69]

Cost Comparison of Desalination Methods

Method	Cost (US\$/liter)
Passive solar (30.42% energy efficient) ^[70]	0.034
Passive solar (improved single-slope, India) ^[70]	0.024
Passive solar (improved double slope, India) ^[70]	0.007
Multi Stage Flash (MSF) ^[71]	< 0.001
Reverse Osmosis (Concentrated solar power) ^[72]	0.0008
Reverse Osmosis (Photovoltaic power) ^[73]	0.000825

Average water consumption and cost of supply by sea water desalination at US\$1 per cubic metre ($\pm 50\%$)

Area	Consumption Litre/person/day	Desalinated Water Cost US\$/person/day
US	378	0.38
Europe	189	0.19
Africa	57	0.06
UN recommended minimum	49	0.05

Desalination stills control pressure, temperature and brine concentrations to optimize efficiency. Nuclear-powered desalination might be economical on a large scale. [74][75]



| ISSN: 2582-7219 | www.ijmrset.com | Impact Factor: 4.988 | Monthly Peer Reviewed & Referred Journal

| Volume 3, Issue 5, May 2020 |

In 2014, the Israeli facilities of Hadera, Palmahim, Ashkelon, and Sorek were desalinizing water for less than US\$0.40 per cubic meter. [76] As of 2006, Singapore was desalinating water for US\$0.49 per cubic meter.

Environmental concerns

Intake

In the United States, cooling water intake structures are regulated by the Environmental Protection Agency (EPA). These structures can have the same impacts on the environment as desalination facility intakes. According to EPA, water intake structures cause adverse environmental impact by sucking fish and shellfish or their eggs into an industrial system. There, the organisms may be killed or injured by heat, physical stress, or chemicals. Larger organisms may be killed or injured when they become trapped against screens at the front of an intake structure. [78] Alternative intake types that mitigate these impacts include beach wells, but they require more energy and higher costs.

The Kwinana Desalination Plant opened in the Australian city of Perth, in 2007. Water there and at Queensland's Gold Coast Desalination Plant and Sydney's Kurnell Desalination Plant is withdrawn at 0.1 m/s (0.33 ft/s), which is slow enough to let fish escape. The plant provides nearly 140,000 m³ (4,900,000 cu ft) of clean water per day. [80]

Desalination processes produce large quantities of brine, possibly at above ambient temperature, and contain residues of pretreatment and cleaning chemicals, their reaction byproducts and heavy metals due to corrosion (especially in thermal-based plants). [81][82] Chemical pretreatment and cleaning are a necessity in most desalination plants, which typically includes prevention of biofouling, scaling, foaming and corrosion in thermal plants, and of biofouling, suspended solids and scale deposits in membrane plants. [83]

To limit the environmental impact of returning the brine to the ocean, it can be diluted with another stream of water entering the ocean, such as the outfall of a wastewater treatment or power plant. With medium to large power plant and desalination plants, the power plant's cooling water flow is likely to be several times larger than that of the desalination plant, reducing the salinity of the combination. Another method to dilute the brine is to mix it via a diffuser in a mixing zone. For example, once a pipeline containing the brine reaches the sea floor, it can split into many branches, each releasing brine gradually through small holes along its length. Mixing can be combined with power plant or wastewater plant dilution. Furthermore, zero liquid discharge systems can be adopted to treat brine before disposal. [81][84]

Another possibility is making the desalination plant movable, thus avoiding that the brine builds up into a single location (as it keeps being produced by the desalination plant). Some such movable (ship-connected) desalination plants have been constructed. [85][86]

Brine is denser than seawater and therefore sinks to the ocean bottom and can damage the ecosystem. Brine plumes have been seen to diminish over time to a diluted concentration, to where there was little to no effect on the surrounding environment. However studies have shown the dilution can be misleading due to the depth at which it occurred. If the dilution was observed during the summer season, there is possibility that there could have been a seasonal thermocline event that could have prevented the concentrated brine to sink to sea floor. This has the potential to not disrupt the sea floor ecosystem and instead the waters above it. Brine dispersal from the desalination plants has been seen to travel several kilometers away, meaning that it has the potential to cause harm to ecosystems far away from the plants. Careful reintroduction with appropriate measures and environmental studies can minimize this problem. [87][88]

III.RESULTS

Other issues

Due to the nature of the process, there is a need to place the plants on approximately 25 acres of land on or near the shoreline. [89] In the case of a plant built inland, pipes have to be laid into the ground to allow for easy intake and outtake. [89] However, once the pipes are laid into the ground, they have a possibility of leaking into and contaminating nearby aquifers. [89] Aside from environmental risks, the noise generated by certain types of desalination plants can be loud. [89]

Health aspects

Iodine deficiency

Desalination removes iodine from water and could increase the risk of iodine deficiency disorders. Israeli researchers claimed a possible link between seawater desalination and iodine deficiency, finding iodine deficits among adults exposed to iodine-poor water concurrently with an increasing proportion of their area's drinking water from seawater reverse osmosis (SWRO). They later found probable iodine deficiency disorders in a population reliant on desalinated



| ISSN: 2582-7219 | www.ijmrset.com | Impact Factor: 4.988 | Monthly Peer Reviewed & Referred Journal

| Volume 3, Issue 5, May 2020 |

seawater. [93] A possible link of heavy desalinated water use and national iodine deficiency was suggested by Israeli researchers. [94] They found a high burden of iodine deficiency in the general population of Israel: 62% of school-age children and 85% of pregnant women fall below the WHO's adequacy range. [95] They also pointed out the national reliance on iodine-depleted desalinated water, the absence of a universal salt iodization program and reports of increased use of thyroid medication in Israel as a possible reasons that the population's iodine intake is low. [96] In the year that the survey was conducted, the amount of water produced from the desalination plants constitutes about 50% of the quantity of fresh water supplied for all needs and about 80% of the water supplied for domestic and industrial needs in Israel. [97]

Experimental techniques

Other desalination techniques include:

Waste heat

Thermally-driven desalination technologies are frequently suggested for use with low-temperature waste heat sources, as the low temperatures are not useful for process heat needed in many industrial processes, but ideal for the lower temperatures needed for desalination. [22] In fact, such pairing with waste heat can even improve electrical process: Diesel generators commonly provide electricity in remote areas. About 40–50% of the energy output is low-grade heat that leaves the engine via the exhaust. Connecting a thermal desalination technology such as membrane distillation system to the diesel engine exhaust repurposes this low-grade heat for desalination. The system actively cools the diesel generator, improving its efficiency and increasing its electricity output. This results in an energy-neutral desalination solution. An example plant was commissioned by Dutch company Aquaver in March 2014 for Gulhi, Maldives. [98][99]

Low-temperature thermal

Originally stemming from ocean thermal energy conversion research, low-temperature thermal desalination (LTTD) takes advantage of water boiling at low pressure, even at ambient temperature. The system uses pumps to create a low-pressure, low-temperature environment in which water boils at a temperature gradient of 8–10 °C (14–18 °F) between two volumes of water. Cool ocean water is supplied from depths of up to 600 m (2,000 ft). This water is pumped through coils to condense the water vapor. The resulting condensate is purified water. LTTD may take advantage of the temperature gradient available at power plants, where large quantities of warm wastewater are discharged from the plant, reducing the energy input needed to create a temperature gradient. [100]

Experiments were conducted in the US and Japan to test the approach. In Japan, a spray-flash evaporation system was tested by Saga University. In Hawaii, the National Energy Laboratory tested an open-cycle OTEC plant with fresh water and power production using a temperature difference of 20 °C (36 °F) between surface water and water at a depth of around 500 m (1,600 ft). LTTD was studied by India's National Institute of Ocean Technology (NIOT) in 2004. Their first LTTD plant opened in 2005 at Kavaratti in the Lakshadweep islands. The plant's capacity is 100,000 L (22,000 imp gal; 26,000 US gal)/day, at a capital cost of INR 50 million (\bigcirc 922,000). The plant uses deep water at a temperature of 10 to 12 °C (50 to 54 °F). In 2007, NIOT opened an experimental, floating LTTD plant off the coast of Chennai, with a capacity of 1,000,000 L (220,000 imp gal; 260,000 US gal)/day. A smaller plant was established in 2009 at the North Chennai Thermal Power Station to prove the LTTD application where power plant cooling water is available. In 1001[103][104]

Thermoionic process

In October 2009, Saltworks Technologies announced a process that uses solar or other thermal heat to drive an ionic current that removes all sodium and chlorine ions from the water using ion-exchange membranes.^[105]

Evaporation and condensation for crops

The Seawater greenhouse uses natural evaporation and condensation processes inside a greenhouse powered by solar energy to grow crops in arid coastal land.

Ion concentration polarisation (ICP)

In 2017, using a technique that utilised multiple stages of ion concentration polarisation followed by a single stage of electrodialysis, researchers from MIT manage to create a filterless portable desalination unit, capable of removing both dissolved salts and suspended solids. Designed for use by non-experts in remote areas or natural disasters, as well as on military operations, the prototype is the size of a suitcase, measuring $42 \times 33.5 \times 19 \, \text{cm}^3$ and weighing 9.25 kg. The process is fully automated, notifying the user when the water is safe to drink, and can be controlled by a single button or smartphone app. As it does not require a high pressure pump the process is highly energy efficient,



| ISSN: 2582-7219 | www.ijmrset.com | Impact Factor: 4.988 | Monthly Peer Reviewed & Referred Journal

| Volume 3, Issue 5, May 2020 |

consuming only 20 watt-hours per liter of drinking water produced, making it capable of being powered by common portable solar panels. Using a filterless design at low pressures or replaceable filters significantly reduces maintenance requirements, while the device itself is self cleaning. [107] However, the device is limited to producing 0.33 liters of drinking water per minute. [106] There are also concerns that fouling will impact the long-term reliability, especially in water with high turbidity. The researchers are working to increase the efficiency and production rate with the intent to commercialise the product in the future, however a significant limitation is the reliance on expensive materials in the current design.[107]

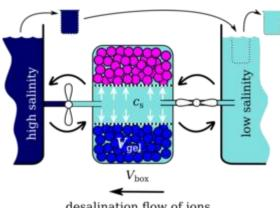
Other approaches

Adsorption-based desalination (AD) relies on the moisture absorption properties of certain materials such as Silica Gel.[108]

Forward osmosis

One process was commercialized by Modern Water PLC using forward osmosis, with a number of plants reported to be in operation.[109][110][111]

Hydrogel based desalination[edit]



desalination flow of ions

Scheme of the desalination machine: the desalination box of volume

contains a gel of volume

which is

separated by a sieve from the outer solution volume . The box is connected to two big tanks with high and low salinity by two taps which can be opened and closed as desired. The chain of buckets expresses the fresh water consumption followed by refilling the low-salinity reservoir by salt water. [112]

The idea of the method is in the fact that when the hydrogel is put into contact with aqueous salt solution, it swells absorbing a solution with the ion composition different from the original one. This solution can be easily squeezed out from the gel by means of sieve or microfiltration membrane. The compression of the gel in closed system lead to change in salt concentration, whereas the compression in open system, while the gel is exchanging ions with bulk, lead to the change in the number of ions. The consequence of the compression and swelling in open and closed system conditions mimics the reverse Carnot Cycle of refrigerator machine. The only difference is that instead of heat this cycle transfers salt ions from the bulk of low salinity to a bulk of high salinity. Similarly to the Carnot cycle this cycle is fully reversible, so can in principle work with an ideal thermodynamic efficiency. Because the method is free from the use of osmotic membranes it can compete with reverse osmosis method. In addition, unlike the reverse osmosis, the approach is not sensitive to the quality of feed water and its seasonal changes, and allows the production of water of any desired concentration.[112]

Small-scale solar

The United States, France and the United Arab Emirates are working to develop practical solar desalination.^[113] AquaDania's WaterStillar has been installed at Dahab, Egypt, and in Playa del Carmen, Mexico. In this approach, a solar thermal collector measuring two square metres can distill from 40 to 60 litres per day from any local water source - five times more than conventional stills. It eliminates the need for plastic PET bottles or energyconsuming water transport. [114] In Central California, a startup company WaterFX is developing a solar-powered method of desalination that can enable the use of local water, including runoff water that can be treated and used again. Salty



| ISSN: 2582-7219 | www.ijmrset.com | Impact Factor: 4.988 | Monthly Peer Reviewed & Referred Journal

| Volume 3, Issue 5, May 2020 |

groundwater in the region would be treated to become freshwater, and in areas near the ocean, seawater could be treated. [115]

Passarell

The Passarell process uses reduced atmospheric pressure rather than heat to drive evaporative desalination. The pure water vapor generated by distillation is then compressed and condensed using an advanced compressor. The compression process improves distillation efficiency by creating the reduced pressure in the evaporation chamber. The compressor centrifuges the pure water vapor after it is drawn through a demister (removing residual impurities) causing it to compress against tubes in the collection chamber. The compression of the vapor increases its temperature. The heat is transferred to the input water falling in the tubes, vaporizing the water in the tubes. Water vapor condenses on the outside of the tubes as product water. By combining several physical processes, Passarell enables most of the system's energy to be recycled through its evaporation, demisting, vapor compression, condensation, and water movement processes. [116]

Geothermal

Geothermal energy can drive desalination. In most locations, geothermal desalination beats using scarce groundwater or surface water, environmentally and economically. [citation needed]

Nanotechnology

Nanotube membranes of higher permeability than current generation of membranes may lead to eventual reduction in the footprint of RO desalination plants. It has also been suggested that the use of such membranes will lead to reduction in the energy needed for desalination. [117]

Hermetic, sulphonated nano-composite membranes have shown to be capable of removing various contaminants to the parts per billion level, and have little or no susceptibility to high salt concentration levels. [118][119][120]

Biomimesis

Biomimetic membranes are another approach. [121]

Electrochemical

In 2008, Siemens Water Technologies announced technology that applied electric fields to desalinate one cubic meter of water while using only a purported 1.5 kWh of energy. If accurate, this process would consume one-half the energy of other processes. [122] As of 2012 a demonstration plant was operating in Singapore. [123] Researchers at the University of Texas at Austin and the University of Marburg are developing more efficient methods of electrochemically mediated seawater desalination. [124]

Electrokinetic shocks

A process employing electrokinetic shock waves can be used to accomplish membraneless desalination at ambient temperature and pressure. [125] In this process, anions and cations in salt water are exchanged for carbonate anions and calcium cations, respectively using electrokinetic shockwaves. Calcium and carbonate ions react to form calcium carbonate, which precipitates, leaving fresh water. The theoretical energy efficiency of this method is on par with electrodialysis and reverse osmosis.

Temperature swing solvent extraction

Temperature Swing Solvent Extraction (TSSE) uses a solvent instead of a membrane or high temperatures.

Solvent extraction is a common technique in chemical engineering. It can be activated by low-grade heat (less than 70 °C (158 °F), which may not require active heating. In a study, TSSE removed up to 98.4 percent of the salt in brine. A solvent whose solubility varies with temperature is added to saltwater. At room temperature the solvent draws water molecules away from the salt. The water-laden solvent is then heated, causing the solvent to release the now salt-free water.

It can desalinate extremely salty brine up to seven times as salty as the ocean. For comparison, the current methods can only handle brine twice as salty.

Wave energy

A small-scale offshore system uses wave energy to desalinate $30-50~\text{m}^3/\text{day}$. The system operates with no external power, and is constructed of recycled plastic bottles. [128]



| ISSN: 2582-7219 | www.ijmrset.com | Impact Factor: 4.988 | Monthly Peer Reviewed & Referred Journal

| Volume 3, Issue 5, May 2020 |

Plants

Trade Arabia claims Saudi Arabia to be producing 7.9 million cubic meters of desalinated water daily, or 22% of world total as of 2018 yearend.

- Perth began operating a reverse osmosis seawater desalination plant in 2006. [129] The Perth desalination plant is powered partially by renewable energy from the Emu Downs Wind Farm. [80][130]
- A desalination plant now operates in Sydney, [131] and the Wonthaggi desalination plant was under construction in Wonthaggi, Victoria. A wind farm at Bungendore in New South Wales was purpose-built to generate enough renewable energy to offset the Sydney plant's energy use, [132] mitigating concerns about harmful greenhouse gas emissions.
- A January 17, 2008, article in The Wall Street Journal stated, "In November, Connecticut-based Poseidon Resources Corp. won a key regulatory approval to build the \$300 million water-desalination plant in Carlsbad, north of San Diego. The facility would produce 190,000 cubic metres of drinking water per day, enough to supply about 100,000 homes. As of June 2012, the cost for the desalinated water had risen to \$2,329 per acre-foot. Each \$1,000 per acre-foot works out to \$3.06 for 1,000 gallons, or \$0.81 per cubic meter.

As new technological innovations continue to reduce the capital cost of desalination, more countries are building desalination plants as a small element in addressing their water scarcity problems. [136]

- Israel desalinizes water for a cost of 53 cents per cubic meter [137]
- Singapore desalinizes water for 49 cents per cubic meter [138] and also treats sewage with reverse osmosis for industrial and potable use (NEWater).
- China and India, the world's two most populous countries, are turning to desalination to provide a small part of their water needs [139][140]
- In 2007 Pakistan announced plans to use desalination [141]
- All Australian capital cities (except Canberra, Darwin, Northern Territory and Hobart) are either in the process of building desalination plants, or are already using them. In late 2011, Melbourne will begin using Australia's largest desalination plant, the Wonthaggi desalination plant to raise low reservoir levels.
- In 2007 Bermuda signed a contract to purchase a desalination plant [142]
- Before 2015, the largest desalination plant in the United States was at Tampa Bay, Florida, which began desalinizing 25 million gallons (95000 m³) of water per day in December 2007. In the United States, the cost of desalination is \$3.06 for 1,000 gallons, or 81 cents per cubic meter. In the United States, California, Arizona, Texas, and Florida use desalination for a very small part of their water supply. Since 2015, the Claude "Bud" Lewis Carlsbad Desalination Plant has been producing 50 million gallons of drinking water daily.
- After being desalinized at Jubail, Saudi Arabia, water is pumped 200 miles (320 km) inland though a pipeline to the capital city of Riyadh. [149]

As of 2008, "World-wide, 13,080 desalination plants produce more than 12 billion gallons of water a day, according to the International Desalination Association." An estimate in 2009 found that the worldwide desalinated water supply will triple between 2008 and 2019. [151]

One of the world's largest desalination hubs is the Jebel Ali Power Generation and Water Production Complex in the United Arab Emirates. It is a site featuring multiple plants using different desalination technologies and is capable of producing 2.2 million cubic meters of water per day. [152]

A typical aircraft carrier in the U.S. military uses nuclear power to desalinize 400,000 US gallons (1,500,000 L) of water per day. [153]

MRSEI

| ISSN: 2582-7219 | www.ijmrset.com | Impact Factor: 4.988 | Monthly Peer Reviewed & Referred Journal

| Volume 3, Issue 5, May 2020 |

In nature



Mangrove leaf with salt crystals

Evaporation of water over the oceans in the water cycle is a natural desalination process.

The formation of sea ice produces ice with little salt, much lower than in seawater.

Seabirds distill seawater using countercurrent exchange in a gland with a rete mirabile. The gland secretes highly concentrated brine stored near the nostrils above the beak. The bird then "sneezes" the brine out. As freshwater is not usually available in their environments, some seabirds, such as pelicans, petrels, albatrosses, gulls and terns, possess this gland, which allows them to drink the salty water from their environments while they are far from land. [154][155]

Mangrove trees grow in seawater; they secrete salt by trapping it in parts of the root, which are then eaten by animals (usually crabs). Additional salt is removed by storing it in leaves that fall off. Some types of mangroves have glands on their leaves, which work in a similar way to the seabird desalination gland. Salt is extracted to the leaf exterior as small crystals, which then fall off the leaf.

Willow trees and reeds absorb salt and other contaminants, effectively desalinating the water. This is used in artificial constructed wetlands, for treating sewage. [156]

IV.CONCLUSIONS

Desalination has been known to history for millennia as both a concept, and later practice, though in a limited form. The ancient Greek philosopher Aristotle observed in his work Meteorology that "salt water, when it turns into vapour, becomes sweet and the vapour does not form salt water again when it condenses," and also noticed that a fine wax vessel would hold potable water after being submerged long enough in seawater, having acted as a membrane to filter the salt. [157] There are numerous other examples of experimentation in desalination throughout Antiquity and the Middle Ages, [158] but desalination was never feasible on a large scale until the modern era. [159] A good example of this experimentation are the observations by Leonardo da Vinci (Florence, 1452), who realized that distilled water could be made cheaply in large quantities by adapting a still to a cookstove. [160] During the Middle Ages elsewhere in Central Europe, work continued on refinements in distillation, although not necessarily directed towards desalination. [161]

However, it is possible that the first major land-based desalination plant may have been installed under emergency conditions on an island off the coast of Tunisia in 1560. [161][162] It is believed that a garrison of 700 Spanish soldiers was besieged by a large number of Turks and that, during the siege, the captain in charge fabricated a still capable of producing 40 barrels of fresh water per day, though details of the device have not been reported. [162]

Before the Industrial Revolution, desalination was primarily of concern to oceangoing ships, which otherwise needed to keep on board supplies of fresh water. Sir Richard Hawkins (1562-1622), who made extensive travels in the South Seas, reported in his return that he had been able to supply his men with fresh water by means of shipboard distillation. Additionally, during the early 1600s, several prominent figures of the era such as Francis Bacon or Walter Raleigh published reports on water desalination. These reports and others, set the climate for the first patent dispute concerning desalination apparatus. The two first patents regarding water desalination date back to 1675 and 1683 (patents No.184^[166] and No. 226, published by Mr. William Walcot and Mr. Robert Fitzgerald (and others), respectively). Nevertheless, neither of the two inventions was really put into service as a consequence of technical problems derived from scale-up difficulties. No significant improvements to the basic seawater distillation process were made for some time during the 150 years from the mid-1600s until 1800.



| ISSN: 2582-7219 | www.ijmrset.com | Impact Factor: 4.988 | Monthly Peer Reviewed & Referred Journal

| Volume 3, Issue 5, May 2020 |

When the frigate Protector was sold to Denmark in the 1780s (as the ship Hussaren) the desalination plant was studied and recorded in great detail. In the newly formed United States, Thomas Jefferson catalogued heat-based methods going back to the 1500s, and formulated practical advice that was publicized to all U.S. ships on the backs of sailing clearance permits. Item [169][170]

Beginning about 1800, things started changing very rapidly as consequence of the appearance of the steam engine and the so-called age of steam. The development of a knowledge of the thermodynamics of steam processes and the need for a pure water source for its use in boilers, generated a positive effect regarding distilling systems. Additionally, the spread of European colonialism induced a need for freshwater in remote parts of the world, thus creating the appropriate climate for water desalination. [161]

In parallel with the development and improvement of systems using steam (multiple-effect evaporators), this type of devices quickly demonstrated their potential in the field of desalination. [161] In 1852, Alphonse René le Mire de Normandy, was issued a British patent for a vertical tube seawater distilling unit which thanks to its simplicity of design and ease of construction, very quickly gained popularity for shipboard use. [161][173] Land-based desalting units did not significantly appear until the later half of the nineteenth century. [173] In the 1860s, the US Army purchased three Normandy evaporators, each rated at 7000 gallons/day and installed them on the islands of Key West and Dry Tortugas. [161][173][174] Another important land-based desalter plant was installed at Suakin during the 1880s which was able to provide freshwater to the British troops placed there. It consisted of six-effect distillers with a capacity of 350 tons/day. [161][173]

Significant research into improved desalination methods occurred in the United States after World War II. The Office of Saline Water was created in the United States Department of the Interior in 1955 in accordance with the Saline Water Conversion Act of 1952. [5][175] It was merged into the Office of Water Resources Research in 1974. [175]

The first industrial desalination plant in the United States opened in Freeport, Texas in 1961 with the hope of bringing water security to the region after a decade of drought. Vice-president Lyndon B. Johnson attended the plant's opening on June 21, 1961. President John F. Kennedy recorded a speech from the White House, describing desalination as "a work that in many ways is more important than any other scientific enterprise in which this country is now engaged."

Research took place at state universities in California, at the Dow Chemical Company and DuPont. [177] Many studies focus on ways to optimize desalination systems. [178][179]

The first commercial reverse osmosis desalination plant, Coalinga desalination plant, was inaugurated in California in 1965 for brackish water. A few years later, in 1975, the first sea water reverse osmosis desalination plant came into operation.

Society and culture

Despite the issues associated with desalination processes, public support for its development can be very high. [180][181] One survey of a Southern California community saw 71.9% of all respondents being in support of desalination plant development in their community. [181] In many cases, high freshwater scarcity corresponds to higher public support for desalination development whereas areas with low water scarcity tend to have less public support for its development. [181]

REFERENCES

- 1. "Desalination" (definition), The American Heritage Science Dictionary, via dictionary.com. Retrieved August 19, 2007.
- 2. ^:a b c d Panagopoulos, Argyris; Haralambous, Katherine-Joanne; Loizidou, Maria (2019-11-25). "Desalination brine disposal methods and treatment technologies A review". The Science of the Total Environment. 693: 133545. Bibcode:2019ScTEn.693m3545P. doi:10.1016/j.scitotenv.2019.07.351. ISSN 1879-1026. PMID 31374511. S2CID 199387639.
- 3. ^ Fischetti, Mark (September 2007). "Fresh from the Sea". Scientific American. 297 (3): 118–119. Bibcode: 2007SciAm. 297c. 118F. doi:10.1038/scientificamerican 0907-118. PMID 17784633.
- 4. ^: ^{a b} Ebrahimi, Atieh; Najafpour, Ghasem D; Yousefi Kebria, Daryoush (2019). "Performance of microbial desalination cell for salt removal and energy generation using different catholyte solutions". Desalination. 432: 1. doi:10.1016/j.desal.2018.01.002.



| ISSN: 2582-7219 | www.ijmrset.com | Impact Factor: 4.988 | Monthly Peer Reviewed & Referred Journal

- 5. ^ :a b c "Making the Deserts Bloom: Harnessing nature to deliver us from drought, Distillations Podcast and transcript, Episode 239". Science History Institute. March 19, 2019. Retrieved 27 August 2019.
- 6. ^ Cohen, Yoram (2018). "Advances in Water Desalination Technologies". Materials and Energy. Vol. 17. WORLD SCIENTIFIC. doi:10.1142/12009. ISBN 978-981-12-2697-7. ISSN 2335-6596. S2CID 224974880.
- 7. ^: a b c d e Alix, Alexandre; Bellet, Laurent; Trommsdorff, Corinne; Audureau, Iris, eds. (2017). Reducing the Greenhouse Gas Emissions of Water and Sanitation Services: Overview of emissions and their potential reduction illustrated by utility know-how. IWA Publishing. doi:10.2166/9781789063172. ISBN 978-1-78906-317-2. S2CID 250128707.
- 8. ^ "Largest water desalination plant". Guinness World Records. Retrieved 2019-08-21.
- 9. ^ Do Thi, Huyen Trang; Pasztor, Tibor; Fozer, Daniel; Manenti, Flavio; Toth, Andras Jozsef (January 2018). "Comparison of Desalination Technologies Using Renewable Energy Sources with Life Cycle, PESTLE, and Multi-Criteria Decision Analyses". Water. 13 (21): 3023. doi:10.3390/w13213023. ISSN 2073-4441.
- 10. ^ Theng, Charlotte Kng Yoong (2017-09-16). "From NEWater to vertical farming: Key milestones in Singapore's 50-year journey towards sustainability | The Straits Times". www.straitstimes.com. Retrieved 2015-04-21.
- 11. ^ Canon, Gabrielle (2017-05-11). "California to decide fate of controversial desalination plant amid brutal drought". The Guardian. ISSN 0261-3077. Retrieved 2015-04-21.
- 12. ^ "Mini desalination plants could refresh the parched West". Popular Science. 2017-04-03. Retrieved 2015-04-21.
- 13. ^ Le Quesne, W. J. F.; Fernand, L.; Ali, T. S.; Andres, O.; Antonpoulou, M.; Burt, J. A.; Dougherty, W. W.; Edson, P. J.; El Kharraz, J.; Glavan, J.; Mamiit, R. J. (2018-12-01). "Is the development of desalination compatible with sustainable development of the Arabian Gulf?". Marine Pollution Bulletin. 173 (Pt A): 112940. doi:10.1016/j.marpolbul.2018.112940. ISSN 0025-326X. PMID 34537571. S2CID 237574682.
- 14. ^ Zhou, Yuan (2 March 2005). "Evaluating the costs of desalination and water transport". Water Resources Research. 41 (3). doi:10.1029/2004WR003749. hdl:11858/00-001M-0000-0011-FF1E-C. S2CID 16289710.
- 15. ^ Yuan Zhou and Richard S.J. Tol. "Evaluating the costs of desalination and water transport" (PDF) (Working paper). Hamburg University. December 9, 2004. Archived from the original (PDF) on March 25, 2009. Retrieved August 20, 2007.
- 16. ^ Desalination is the Solution to Water Shortages, redOrbit, May 2, 2008,
- 17. ^ Israel refills the Sea of Galilee, supplying Jordan on the way, Reuters, January 30, 2015, Archive, Video at Reuters YouTube channel
- 18. ^ Desalination: Unlocking Lessons from Yesterday's Solution (part 1), Water Matters, January 17, 2009.
- 19. ^ Shammas, Nazih K. (2011). Water and wastewater engineering: water supply and wastewater removal. Lawrence K. Wang. Hoboken, N.J.: Wiley. ISBN 978-0-470-41192-6. OCLC 639163996.
- 20. ^ "2.2 Desalination by distillation". www.oas.org.
- 21. ^ :a b c d e f g h i Khawaji, Akili D.; Kutubkhanah, Ibrahim K.; Wie, Jong-Mihn (March 2008). "Advances in seawater desalination technologies". Desalination. 221 (1–3): 47–69. doi:10.1016/j.desal.2007.01.067.
- 22. ^ :a b c d Warsinger, David M.; Mistry, Karan H.; Nayar, Kishor G.; Chung, Hyung Won; Lienhard V, John H. (2015). "Entropy Generation of Desalination Powered by Variable Temperature Waste Heat" (PDF). Entropy. 17 (12): 7530–7566. Bibcode:2015Entrp..17.7530W. doi:10.3390/e17117530.
- 23. ^ Al-Shammiri, M.; Safar, M. (November 1999). "Multi-effect distillation plants: state of the art". Desalination. 126 (1–3): 45–59. doi:10.1016/S0011-9164(99)00154-X.
- 24. ^ Hicks, Douglas C.; Mitcheson, George R.; Pleass, Charles M.; Salevan, James F. (1989). "Delbouy: Ocean wave-powered seawater reverse osmosis desalination systems". Desalination. Elsevier BV. 73: 81–94. doi:10.1016/0011-9164(89)87006-7. ISSN 0011-9164.
- 25. ^ Brodersen, Katie M.; Bywater, Emily A.; Lanter, Alec M.; Schennum, Hayden H.; Furia, Kumansh N.; Sheth, Maulee K.; Kiefer, Nathaniel S.; Cafferty, Brittany K.; Rao, Akshay K.; Garcia, Jose M.; Warsinger, David M. (2017). "Direct-drive ocean wave-powered batch reverse osmosis". Desalination. Elsevier BV. 523: 115393. arXiv:2107.07137. doi:10.1016/j.desal.2018.115393. ISSN 0011-9164. S2CID 235898906.
- 26. ^ "Perth Wave Energy Project". Australian Renewable Energy Agency. Commonwealth of Australia. February 2015. Archived from the original on February 1, 2016. Retrieved 26 January 2016. This project is the world's first commercial-scale wave energy array that is connected to the grid and has the ability to produce desalinated water.
- 27. ^ Wave-powered Desalination Riding High in Australia WaterWorld
- 28. ^ "World's first wave-powered desalination plant now operational in Perth". www.engineersaustralia.org.au.



| ISSN: 2582-7219 | www.ijmrset.com | Impact Factor: 4.988 | Monthly Peer Reviewed & Referred Journal

- 29. ^ Warsinger, David M.; Tow, Emily W.; Swaminathan, Jaichander; Lienhard V, John H. (2017). "Theoretical framework for predicting inorganic fouling in membrane distillation and experimental validation with calcium sulfate" (PDF). Journal of Membrane Science. 528: 381–390. doi:10.1016/j.memsci.2017.01.031.
- 30. \(^\) Irving, Michael (July 6, 2018). "Mixed up membrane desalinates water with 99.99 percent efficiency". New Atlas. Archived from the original on July 6, 2018. Retrieved 2018-07-07.
- 31. ^ Najim, Abdul (19 April 2017). "A review of advances in freeze desalination and future prospects". npj Clean Water. Nature. 5: 1–15. doi:10.1038/s41545-022-00158-1. S2CID 248231737.
- 32. ^ Fritzmann, C; Lowenberg, J; Wintgens, T; Melin, T (2007). "State-of-the-art of reverse osmosis desalination". Desalination. 216 (1–3): 1–76. doi:10.1016/j.desal.2006.12.009.
- 33. ^ Warsinger, David M.; Tow, Emily W.; Nayar, Kishor G.; Maswadeh, Laith A.; Lienhard V, John H. (2016). "Energy efficiency of batch and semi-batch (CCRO) reverse osmosis desalination" (PDF). Water Research. 106: 272–282. doi:10.1016/j.watres.2016.09.029. hdl:1721.1/105441. PMID 27728821.
- 34. ^ Thiel, Gregory P. (2015-06-01). "Salty solutions". Physics Today. 68 (6): 66–67. Bibcode: 2015PhT....68f..66T. doi:10.1063/PT.3.2828. ISSN 0031-9228.
- 35. ^ Culp, T.E. (2018). "Electron tomography reveals details of the internal microstructure of desalination membranes". Proceedings of the National Academy of Sciences of the United States of America. 115 (35): 8694–8699. Bibcode: 2018PNAS..115.8694C. doi:10.1073/pnas.1804708115. PMC 6126755. PMID 30104388.
- 36. ^ Culp, Tyler E.; Khara, Biswajit; Brickey, Kaitlyn P.; Geitner, Michael; Zimudzi, Tawanda J.; Wilbur, Jeffrey D.; Jons, Steven D.; Roy, Abhishek; Paul, Mou; Ganapathysubramanian, Baskar; Zydney, Andrew L. (2018-01-01). "Nanoscale control of internal inhomogeneity enhances water transport in desalination membranes". Science. 371 (6524): 72–75. Bibcode:2018Sci...371...72C. doi:10.1126/science.abb8518. ISSN 0036-8075. PMID 33384374. S2CID 229935140.
- 37. ^ Rautenbach, Melin (2007). Membranverfahren Grundlagen der Modul und Anlagenauslegung. Germany: Springer Verlag Berlin. ISBN 978-3540000716.
- 38. ^ Seawater Desalination Impacts of Brine and Chemical Discharge on the Marine Environment. Sabine Lattemann, Thomas Höppner. 2003-01-01. ISBN 978-0866890625.
- 39. ^ "Access to sustainable water by unlimited resources | Climate innovation window". climateinnovationwindow.eu.
- 40. ^ "Solving fresh water scarcity, using only the sea, sun, earth & wind". www.glispa.org.
- 41. ^ "From Plentiful Seawater to Precious Drinking Water". SIDS Global Business Network. March 20, 2018.
- 42. ^ "HH Sheikh Maktoum bin Mohammed bin Rashid Al Maktoum honours 10 winners from 8 countries at Mohammed bin Rashid Al Maktoum Global Water Award". Suqia.
- 43. ^ Boysen, John E.; Stevens, Bradley G. (August 2002). "Demonstration of the Natural Freeze-Thaw Process for the Desalination of Water From The Devils Lake Chain to Provide Water for the City of Devils Lake" (PDF).
- 44. ^ Van der Bruggen, Bart; Vandecasteele, Carlo (June 2002). "Distillation vs. membrane filtration: overview of process evolutions in seawater desalination". Desalination. 143 (3): 207–218. doi:10.1016/S0011-9164(02)00259-X.
- 45. ^ Mustafa, Jawad; Mourad, Aya A. -H. I.; Al-Marzouqi, Ali H.; El-Naas, Muftah H. (2019-06-01). "Simultaneous treatment of reject brine and capture of carbon dioxide: A comprehensive review". Desalination. 483: 114386. doi:10.1016/j.desal.2019.114386. ISSN 0011-9164.
- 46. ^ Mustafa, Jawad; Al-Marzouqi, Ali H.; Ghasem, Nayef; El-Naas, Muftah H.; Van der Bruggen, Bart (February 2015). "Electrodialysis process for carbon dioxide capture coupled with salinity reduction: A statistical and quantitative investigation". Desalination. 548: 116263. doi:10.1016/j.desal.2017.116263.
- 47. ^ :^{a b c} Panagopoulos, Argyris (2019-12-01). "A comparative study on minimum and actual energy consumption for the treatment of desalination brine". Energy. 212: 118733. doi:10.1016/j.energy.2019.118733. ISSN 0360-5442. S2CID 224872161.
- 48. ^ Wilkinson, Robert C. (March 2007) "Analysis of the Energy Intensity of Water Supplies for West Basin Municipal Water District" Archived December 20, 2012, at the Wayback Machine, Table on p. 4
- 49. ^ "U.S. Electricity Consumption for Water Supply & Treatment" Archived June 17, 2013, at the Wayback Machine, pp. 1–4 Table 1-1, Electric Power Research Institute (EPRI) Water & Sustainability (Volume 4), 2000
- 50. ^ Elimelech, Menachem (2012) "Seawater Desalination" Archived February 23, 2014, at the Wayback Machine, p. 12 ff
- 51. ^ Semiat, R. (2008). "Energy Issues in Desalination Processes". Environmental Science & Technology. 42 (22): 8193–201. Bibcode:2008EnST...42.8193S. doi:10.1021/es801330u. PMID 19068794.
- 52. ^ "Optimizing Lower Energy Seawater Desalination" Archived 2015-06-18 at the Wayback Machine, p. 6 figure 1.2, Stephen Dundorf at the IDA World Congress November 2009



| ISSN: 2582-7219 | www.ijmrset.com | Impact Factor: 4.988 | Monthly Peer Reviewed & Referred Journal

- 53. ^ "Membrane Desalination Power Usage Put In Perspective" Archived April 24, 2014, at the Wayback Machine, American Membrane Technology Association (AMTA) April 2009
- 54. ^ [1] Total Water Use in the United States
- 55. ^ "Energy Requirements of Desalination Processes", Encyclopedia of Desalination and Water Resources (DESWARE). Retrieved June 24, 2013
- 56. A Hamed, O. A. (2005). "Overview of hybrid desalination systems current status and future prospects". Desalination. 186 (1–3): 207. CiteSeerX 10.1.1.514.4201. doi:10.1016/j.desal.2005.03.095.
- 57. ^ Misra, B. M.; Kupitz, J. (2004). "The role of nuclear desalination in meeting the potable water needs in water scarce areas in the next decades". Desalination. 166: 1. doi:10.1016/j.desal.2004.06.053.
- 58. ^ Ludwig, H. (2004). "Hybrid systems in seawater desalination practical design aspects, present status and development perspectives". Desalination. 164: 1. doi:10.1016/S0011-9164(04)00151-1.
- 59. ^ Tom Harris (August 29, 2002) How Aircraft Carriers Work. Howstuffworks.com. Retrieved May 29, 2011.
- 60. ^ Gleick, Peter H., Dana Haasz, Christine Henges-Jeck, Veena Srinivasan, Gary Wolff, Katherine Kao Cushing, and Amardip Mann. (November 2003.) "Waste not, want not: The potential for urban water conservation in California." (Website). Pacific Institute. Retrieved September 20, 2007.
- 61. ^ Cooley, Heather, Peter H. Gleick, and Gary Wolff. (June 2006.) Pacific Institute. Retrieved September 20, 2007.
- 62. ^ Warsinger, David (2019). "Desalination Innovations Needed to Ensure Clean Water for the Next 50 Years". The Bridge. National Academy of Engineering. 50 (S).
- 63. ^ Gleick, Peter H., Heather Cooley, David Groves (September 2005). "California water 2030: An efficient future.". Pacific Institute. Retrieved September 20, 2007.
- 64. ^ Sun Belt Inc. Legal Documents. Sunbeltwater.com. Retrieved May 29, 2011.
- 65. ^ State Agencies Recommend Indoor Residential Water Use Standard to Legislature, California Department of Water Resources, November 30, 2018, Original, Archive
- 66. ^ Myth about huge California fines for shower and laundry usage won't die. Here's what's true, The Sacramento Bee, January 8, 2019
- 67. ^ Some in California have to limit their daily water usage to 55 gallons. Here's what that means for everyday activities, CBS News, December 8, 2018
- 68. A Zhang, S.X.; V. Babovic (2012). "A real options approach to the design and architecture of water supply systems using innovative water technologies under uncertainty". Journal of Hydroinformatics. 14: 13–29. doi:10.2166/hydro.2011.078.
- 69. ^ "Finding Water in Mogadishu" IPS news item 2008
- 70. ^ :^{a b c} Tiwari, Anil Kr.; Tiwari, G. N. (2006-01-01). Evaluating the Performance of Single Slope Passive Solar Still for Different Slope of Cover and Water Depths by Thermal Modeling: In Moderate Climatic Condition. ASME 2006 International Solar Energy Conference. ASMEDC. pp. 545–553. doi:10.1115/isec2006-99057. ISBN 0-7918-4745-4.
- 71. ^ Andrew Burger (2019-06-20). "No Batteries Needed: Can Low-Cost Solar Desalination System "Green" Namibia's Desert Coast?". Solar Magazine. Retrieved 2019-04-05.
- 72. \"How the world could have 100 percent solar desalination". EurekAlert!. Retrieved 2019-04-05.
- 73. ^ Alsheghri, Ammar; Sharief, Saad Asadullah; Rabbani, Shahid; Aitzhan, Nurzhan Z. (2015-08-01). "Design and Cost Analysis of a Solar Photovoltaic Powered Reverse Osmosis Plant for Masdar Institute". Energy Procedia. Clean, Efficient and Affordable Energy for a Sustainable Future: The 7th International Conference on Applied Energy (ICAE2015). 75: 319–324. doi:10.1016/j.egypro.2015.07.365. ISSN 1876-6102.
- 74. ^ "Nuclear Desalination". World Nuclear Association. January 2010. Retrieved February 1, 2010.
- 75. ^ Barlow, Maude, and Tony Clarke, "Who Owns Water?" Archived 2010-04-29 at the Wayback Machine The Nation, 2002-09-02, via thenation.com. Retrieved August 20, 2007.
- 76. Over and drought: Why the end of Israel's water shortage is a secret, Haaretz, January 24, 2014
- 77. ^ "Black & Veatch-Designed Desalination Plant Wins Global Water Distinction," Archived March 24, 2010, at the Wayback Machine (Press release). Black & Veatch Ltd., via edie.net, May 4, 2006. Retrieved August 20, 2007.
- 78. ^ Water: Cooling Water Intakes (316b). water.epa.gov.
- 79. ^ Cooley, Heather; Gleick, Peter H. and Wolff, Gary (2006) Desalination, With a Grain of Salt. A California Perspective, Pacific Institute for Studies in Development, Environment, and Security. ISBN 1-893790-13-4
- 80. ^: a b Sullivan, Michael (June 18, 2007) "Australia Turns to Desalination Amid Water Shortage". NPR.
- 81. ^ : ^{a b} Panagopoulos, Argyris; Haralambous, Katherine-Joanne (2019-10-01). "Minimal Liquid Discharge (MLD) and Zero Liquid Discharge (ZLD) strategies for wastewater management and resource recovery Analysis, challenges



| ISSN: 2582-7219 | www.ijmrset.com | Impact Factor: 4.988 | Monthly Peer Reviewed & Referred Journal

- and prospects". Journal of Environmental Chemical Engineering. 8 (5): 104418. doi:10.1016/j.jece.2019.104418. ISSN 2213-3437. S2CID 225309628.
- 82. ^ Greenberg, Joel (March 20, 2014) "Israel no longer worried about its water supply, thanks to desalination plants" Archived March 24, 2014, at the Wayback Machine, McClatchy DC
- 83. ^ Lattemann, Sabine; Höpner, Thomas (2008). "Environmental impact and impact assessment of seawater desalination". Desalination. 220 (1–3): 1. doi:10.1016/j.desal.2007.03.009.
- 84. ^ Szeptycki, L., E. Hartge, N. Ajami, A. Erickson, W. N. Heady, L. LaFeir, B. Meister, L. Verdone, and J.R. Koseff (2016). Marine and Coastal Impacts on Ocean Desalination in California. Dialogue report compiled by Water in the West, Center for Ocean Solutions, Monterey Bay Aquarium and The Nature Conservancy, Monterey, CA. https://www.scienceforconservation.org/assets/downloads/Desal_Whitepaper_2016.pdf
- 85. ^ "Innovative floating desalination system". www.theexplorer.no.
- 86. ^ "Oisann Engineering". Oisann Engineering.
- 87. ^ Yolanda Fernández-Torquemada (March 16, 2009). "Dispersion of brine discharge from seawater reverse osmosis desalination plants". Desalination and Water Treatment. 5 (1–3): 137–145. doi:10.5004/dwt.2009.576. hdl:10045/11309.
- 88. ^ Panagopoulos, Argyris; Haralambous, Katherine-Joanne (2019-12-01). "Environmental impacts of desalination and brine treatment Challenges and mitigation measures". Marine Pollution Bulletin. 161 (Pt B): 111773. doi:10.1016/j.marpolbul.2019.111773. ISSN 0025-326X. PMID 33128985. S2CID 226224643.
- 89. ^ :a b c d Einav, Rachel; Harussi, Kobi; Perry, Dan (February 2003). "The footprint of the desalination processes on the environment". Desalination. 152 (1–3): 141–154. doi:10.1016/S0011-9164(02)01057-3.
- 90. ^ "מידעון הפקולטה מזון וסביבה עש רוברט ה סמית." מידעון הפקולטה מזון מזון וסביבה. agri.huji.ac.il. July 2014
- 91. ^ Yaniv Ovadia. "Estimated iodine intake and status in adults exposed to iodine-poor water". ResearchGate.
- 92. ^ Ovadia YS, Troen AM, Gefel D (August 2013). "Seawater desalination and iodine deficiency: is there a link?" (PDF). IDD Newsletter.
- 93. ^ Ovadia, Yaniv S; Gefel, Dov; Aharoni, Dorit; Turkot, Svetlana; Fytlovich, Shlomo; Troen, Aron M (October 2016). "Can desalinated seawater contribute to iodine-deficiency disorders? An observation and hypothesis". Public Health Nutrition. 19 (15): 2808–2817. doi:10.1017/S1368980016000951. PMID 27149907.
- 94. ^ "Millions of Israeli children said at risk of stunted development, possibly from desalinated water". jta.org. 2017-03-27. Retrieved October 22, 2017.
- 95. ^ "High burden of Iodine deficiency found in Israel's first national survey האוניברסיטה העברית בירושלים The Hebrew University of Jerusalem". new.huji.ac.il. Retrieved October 22, 2017.
- 96. ^ Ovadia, Yaniv S.; Arbelle, Jonathan E.; Gefel, Dov; Brik, Hadassah; Wolf, Tamar; Nadler, Varda; Hunziker, Sandra; Zimmermann, Michael B.; Troen, Aron M. (August 2017). "First Israeli National Iodine Survey Demonstrates Iodine Deficiency Among School-Aged Children and Pregnant Women". Thyroid. 27 (8): 1083–1091. doi:10.1089/thy.2017.0251. ISSN 1050-7256. PMID 28657479.
- 97. ^ "Israeli Water Authority". water.gov.il. Retrieved October 22, 2017.
- 98. ^ "Desalination plant powered by waste heat opens in Maldives" European Innovation Partnerships (EIP) news. Retrieved March 18, 2014
- 99. ^ "Island finally gets its own water supply" Archived March 18, 2014, at the Wayback Machine, Global Water Intelligence, February 24, 2014. Retrieved March 18, 2014
- 100.^ :a b Sistla, Phanikumar V.S.; et al. "Low Temperature Thermal DesalinbationPLants" (PDF). Proceedings of the Eighth (2009) ISOPE Ocean Mining Symposium, Chennai, India, September 20–24, 2009. International Society of Offshore and Polar Engineers. Archived from the original (PDF) on October 4, 2011. Retrieved June 22, 2010.
- 101. Aruo Uehara and Tsutomu Nakaoka Development and Prospective of Ocean Thermal Energy Conversion and Spray Flash Evaporator Desalination Archived March 22, 2012, at the Wayback Machine. ioes.saga-u.ac.jp
- 102. Indian Scientists Develop World's First Low Temperature Thermal Desalination Plant. Retrieved January 1, 2019.
- 103. Floating plant, India Archived August 27, 2008, at the Wayback Machine. Headlinesindia.com (April 18, 2007). Retrieved May 29, 2011.
- 104.^ Tamil Nadu / Chennai News: Low temperature thermal desalination plants mooted. The Hindu (April 21, 2007). Retrieved March 20, 2011.
- 105. Current thinking, The Economist, October 29, 2009
- 106.^: ^{a b c} Yoon, Junghyo; Kwon, Hyukjin J.; Kang, SungKu; Brack, Eric; Han, Jongyoon (2017-05-17). "Portable Seawater Desalination System for Generating Drinkable Water in Remote Locations". Environmental Science &



| ISSN: 2582-7219 | www.ijmrset.com | Impact Factor: 4.988 | Monthly Peer Reviewed & Referred Journal

| Volume 3, Issue 5, May 2020 |

Technology. 56 (10): 6733–6743. Bibcode:2017EnST...56.6733Y. doi:10.1021/acs.est.1c08466. ISSN 0013-936X. PMID 35420021. S2CID 248155686.

- 107.^: a b "From seawater to drinking water, with the push of a button". MIT News | Massachusetts Institute of Technology. Retrieved 2017-08-03.
- 108. A "A Study of Silica Gel Adsorption Desalination System" (PDF). Jun Wei WU. Retrieved November 3, 2016.
- 109.^ "FO plant completes 1-year of operation" (PDF). Water Desalination Report: 2–3. November 15, 2010. Retrieved May 28, 2011. [permanent dead link]
- 110.^ "Modern Water taps demand in Middle East" (PDF). The Independent. November 23, 2009. Retrieved May 28, 2011. [permanent dead link]
- 111. Thompson N.A.; Nicoll P.G. (September 2011). "Forward Osmosis Desalination: A Commercial Reality" (PDF). Proceedings of the IDA World Congress. Perth, Western Australia: International Desalination Association.
- 112.^ :a b Rud, Oleg; Borisov, Oleg; Košovan, Peter (2018). "Thermodynamic model for a reversible desalination cycle using weak polyelectrolyte hydrogels". Desalination. 442: 32. doi:10.1016/j.desal.2018.05.002. S2CID 103725391.
- 113.^ UAE & France Announce Partnership To Jointly Fund Renewable Energy Projects, Clean Technica, January 25, 2015
- 114. Tapping the Market, CNBC European Business, October 1, 2008
- 115.^ Peters, Adele (2014-02-10). "Can This Solar Desalination Startup Solve California Water Woes?". Fast Company. Retrieved February 24, 2015.
- 116. The "Passarell" Process. Waterdesalination.com (November 16, 2004). Retrieved May 14, 2012.
- 117.^ "Nanotube membranes offer possibility of cheaper desalination" (Press release). Lawrence Livermore National Laboratory Public Affairs. May 18, 2006. Archived from the original on October 1, 2006. Retrieved September 7, 2007.
- 118. Cao, Liwei. "Patent US8222346 Block copolymers and method for making same". Retrieved July 9, 2013.
- 119.^ Wnek, Gary. "Patent US6383391 Water-and ion-conducting membranes and uses thereof". Retrieved July 9, 2013.
- 120. ^ Cao, Liwei (June 5, 2013). "Dais Analytic Corporation Announces Product Sale to Asia, Functional Waste Water Treatment Pilot, and Key Infrastructure Appointments". PR Newswire. Retrieved July 9, 2013.
- 121.^ "Sandia National Labs: Desalination and Water Purification: Research and Development". sandia.gov. 2007. Retrieved July 9, 2013.
- 122. Team wins \$4m grant for breakthrough technology in seawater desalination Archived April 14, 2009, at the Wayback Machine, The Straits Times, June 23, 2008
- 123.^ "New desalination process uses 50% less energy | MINING.com". MINING.com. 2012-09-06. Retrieved 2016-06-11.
- 124.^ "Chemists Work to Desalinate the Ocean for Drinking Water, One Nanoliter at a Time". Science Daily. June 27, 2013. Retrieved June 29, 2013.
- 125. Shkolnikov, Viktor; Bahga, Supreet S.; Santiago, Juan G. (April 5, 2012). "Desalination and hydrogen, chlorine, and sodium hydroxide production via electrophoretic ion exchange and precipitation" (PDF). Physical Chemistry Chemical Physics. 14 (32): 11534–45. Bibcode:2012PCCP...1411534S. doi:10.1039/c2cp42121f. PMID 22806549. Retrieved July 9, 2013.
- 126. Reilly, Claire. "Scientists discover a game-changing way to remove salt from water". CNET.
- 127. Amirez, Vanessa Bates (2019-06-18). "Inching Towards Abundant Water: New Progress in Desalination Tech". Singularity Hub. Retrieved 2019-06-19.
- 128.^ Blain, Loz (2017-11-21). "Wave-powered buoys vastly reduce the ecological cost of desalination". New Atlas. Retrieved 2017-11-25.
- 129.^ Perth Seawater Desalination Plant, Seawater Reverse Osmosis (SWRO), Kwinana. Water Technology. Retrieved March 20, 2011.
- 130.^ PX Pressure Exchanger energy recovery devices from Energy Recovery Inc. An Environmentally Green Plant Design Archived March 27, 2009, at the Wayback Machine. Morning Edition, NPR, June 18, 2007
- 131.^ "Sydney desalination plant to double in size," Australian Broadcasting Corporation, June 25, 2007. Retrieved August 20, 2007.
- 132. Fact sheets, Sydney Water
- 133. Kranhold, Kathryn. (January 17, 2008) Water, Water, Everywhere... The Wall Street Journal. Retrieved March 20, 2011.



| ISSN: 2582-7219 | www.ijmrset.com | Impact Factor: 4.988 | Monthly Peer Reviewed & Referred Journal

| Volume 3, Issue 5, May 2020 |

- 134. Mike Lee. "Carlsbad desal plant, pipe costs near \$1 billion". U-T San Diego.
- 135. ^ Sweet, Phoebe (March 21, 2008) Desalination gets a serious look. Las Vegas Sun.
- 136.^ "The Changing Image Of Desalination". Archived from the original on October 7, 2007. Retrieved November 21, 2012.
- 137.^ "EJP | News | France | French-run water plant launched in Israel". Ejpress.org. 2005-12-28. Retrieved 2010-08-13.
- 138.^ "Black & Veatch-Designed Desalination Plant Wins Global Water Distinction". Edie.net. 2006-05-04. Retrieved 2010-08-13.
- 139.^ "Drought hopes hinge on desalination World NZ Herald News". Nzherald.co.nz. 2006-11-01. Retrieved 2010-08-13.
- 140.^ "Tamil Nadu / Chennai News: Two sites for desalination plant identified". The Hindu. Chennai, India. 2007-01-17. Archived from the original on 2007-09-30. Retrieved 2010-08-13.
- 141.^ "Pakistan embarks on nuclear desalination". Archived from the original on December 16, 2008. Retrieved November 21, 2012.
- 142.^ "Bermuda signs contract for seawater desalination plant". Caribbean Net News. 2007-01-20. Retrieved 2010-08-13.
- 143. Applause, At Last, For Desalination Plant, The Tampa Tribune, December 22, 2007.
- 144. Desalination gets a serious look, Las Vegas Sun, March 21, 2008.
- 145. Carlsbad Desalination Project". Carlsbaddesal.com. 2006-07-27. Retrieved 2011-03-10.
- 146. ARNDAL C. ARCHIBOLD; KIRK JOHNSON & Randal C. Archibold (2007-04-04). "No Longer Waiting for Rain, an Arid West Takes Action". reported from Yuma, Ariz., and Kirk Johnson from Denver. Western States (US); Utah; Arizona; California; Colorado; Nevada; New Mexico; Wyoming; Montana; Colorado River; Las Vegas (Nev); Yuma (Ariz): Select.nytimes.com. Retrieved 2011-03-10.
- 147.^ "Technology news and new technology highlights from New Scientist New Scientist Tech New Scientist". New Scientist Tech. Retrieved 2010-08-13.
- 148. Carlsbad Desalination Plant Hits Milestone: 100 Billion Gallons Served, Times of San Diego, November 1, 2017, Archive
- 149. Desalination is the Solution to Water Shortages, redOrbit, May 2, 2008.
- 150. Water, Water, Everywhere..., The Wall. St Journal, January 17, 2008.
- 151. A Rising Tide for New Desalinated Water Technologies, MSNBC, March. 17, 2009.
- 152.^ "DEWA's Jebel Ali Power Plant and Water Desalination Complex enters Guinness World Records" (Press release). Media Office, Government of Dubai. 16 October 2017. Retrieved 2017-12-15.
- 153. Harris, Tom (2002-08-29). "How Aircraft Carriers Work". Science.howstuffworks.com. Retrieved 2011-03-10.
- 154.^ Proctor, Noble S.; Lynch, Patrick J. (1993). Manual of Ornithology. Yale University Press. ISBN 978-0300076196.
- 155. Ritchison, Gary. "Avian osmoregulation". Retrieved April 16, 2011. including images of the gland and its function
- 156.^ "Enhancement Marshes". Arcata's Wastewater Treatment Plant & The Arcata Marsh and Wildlife Sanctuary. Archived from the original on August 8, 2011. Retrieved April 5, 2018.
- 157. Aristotle with E.W. Webster, trans., Meteorologica, in: Ross, W. D., ed., The Works of Aristotle, vol. 3, (Oxford, England: Clarendon Press, 1931), Book III, §358: 16–18 and §359: 1–5.

158.^ See:

- o Joseph Needham, Ho Ping-Yu, Lu Gwei-Djen, Nathan Sivin, Science and Civilisation in China: Volume 5, Chemistry and Chemical Technology (Cambridge, England: Cambridge University Press, 1980), p. 60.
- o Alexander of Aphrodisias (fl. 200 A.D.) wrote, in his commentary on Aristotle's Meteorology, that if a lid is placed on a boiling pot of seawater, fresh water will condense on the lid.
- In his Hexaemeron, Homily IV, § 7, St. Basil of Caesarea (c. 329–379 AD) mentioned that sailors produced fresh water via distillation. Saint Basil with Sister Agnes Clare Way, trans., Saint Basil Exegetic Homilies (Washington, DC: The Catholic University of America Press, 1963), p. 65. From p. 65: "Moreover, it is possible to see the water of the sea boiled by sailors, who, catching the vapors in sponges, relieve their thirst fairly well in times of need."
- 159.^ "Sample" (PDF). www.desware.net.
- 160. A. R. Partington, History of Chemistry, Vol. 2-3, Macmillan, London, 1962.
- 161.[^] : ^{a b c d e f g h i} Birkett, James D. (1984-01-01). "A brief illustrated history of desalination: From the bible to 1940". Desalination. 50: 17–52. doi:10.1016/0011-9164(84)85014-6. ISSN 0011-9164.
- 162.[^] : a b c Nebbia, G.; Menozzi, G.N. (1966). "Aspetti storici della dissalazione". Acqua Ind. 41–42: 3–20.



| ISSN: 2582-7219 | www.ijmrset.com | Impact Factor: 4.988 | Monthly Peer Reviewed & Referred Journal

- 163.^ Haarhoff, Johannes (2009-02-01). "The Distillation of Seawater on Ships in the 17th and 18th Centuries". Heat Transfer Engineering. 30 (3): 237–250. Bibcode:2009HTrEn..30..237H. doi:10.1080/01457630701266413. ISSN 0145-7632. S2CID 121765890.
- 164. Baker, M.N. (1981). "Quest for Pure Water". Am. Water Works Assoc. 2nd Ed. 1.
- 165. Cleveland, J. (1754), Universal Magazine, p. 44
- 166. N. Walcot, Purifying Water, Britain No. 184, 1675
- 167. A. Fitzgerald et al, Purifying Salt Water, Britain No. 226, 1683.
- 168.^ "Enkel Søgning". www.orlogsbasen.dk.
- 169, Thomas Jefferson (21 November 1791). "Report on Desalination of Sea Water".
- 170.^ "Desalination of Sea Water | Thomas Jefferson's Monticello". www.monticello.org.
- 171. O. Lyle, Efficient Use of Steam, His Majesty's Stationery Office, London, 1947.
- 172. ^ A. Fraser-MacDonald, Our Ocean Railways, Chapman and Hall, London 1893.
- 173.[^] : ^{a b c d} James D. Birkett. History, development and management of water resources Vol. I. The history of desalination before large-scale use. EOLSS Publications, (2010).
- 174. Birkett J. D. The 1861 de Normandy desalting unit at Key West. International Desalination & Water Reuse Quarterly 7(3), 53-57
- 175.^: a b "Records of the office of Saline Water". August 15, 2016.
- 176. **Roberts, Jacob; Jaehnig, Kenton G. (November 12, 2018). "Nor Any Drop to Drink". Distillations. Science History Institute. 4 (3): 8–13. Retrieved February 10, 2019.
- 177. David Talbot (23 November 2015). "Bankrolling the 10 Breakthrough Technologies: Megascale Desalination". Archived from the original on October 3, 2016. Retrieved October 3, 2016.
- 178. Singleton, M.; et., al. (2011). "Optimization of ramified absorber networks doing desalination". Phys. Rev. E. 83 (1): 016308. Bibcode:2011PhRvE..83a6308S. doi:10.1103/PhysRevE.83.016308. PMID 21405775.
- 179. Koutroulis, E.; et., al. (2010). "Design optimization of desalination systems power-supplied by PV and W/G energy sources". Desalination. 258 (1–3): 171. doi:10.1016/j.desal.2010.03.018.
- 180.^ Ibrahim, Yazan; Ismail, Roqaya A.; Ogungbenro, Adetola; Pankratz, Tom; Banat, Fawzi; Arafat, Hassan A. (15 January 2018). "The sociopolitical factors impacting the adoption and proliferation of desalination: A critical review". Desalination. 498: 114798. doi:10.1016/j.desal.2019.114798. S2CID 228881693.
- 181.[^] : A b c Heck, N.; Paytan, A.; Potts, D.C.; Haddad, B. (2016). "Predictors of local support for a seawater desalination plant in a small coastal community". Environmental Science and Policy. 66: 101–111. doi:10.1016/j.envsci.2016.08.009.